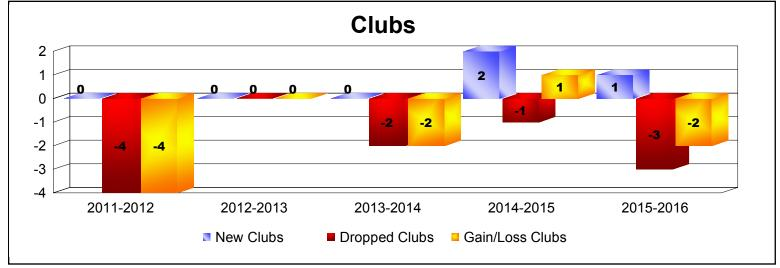
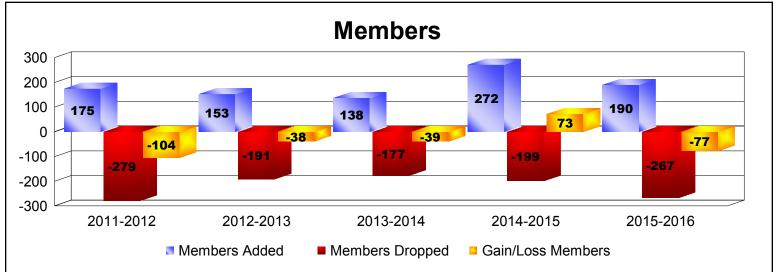
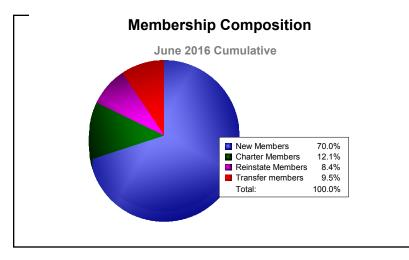
District 4 C2

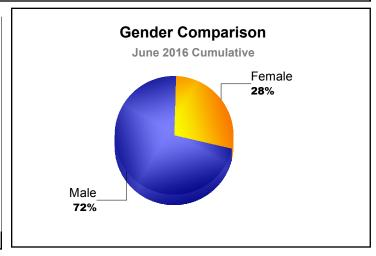
As of June 2016 Cumulative

Year	New Clubs	Dropped Clubs	Gain/ Loss Clubs	New Members	Charter Members	Reinstate Members	Transfer Members	Total Member Added	Total Members Dropped	Gain/ Loss Members
2011-2012	0	-4	-4	125	0	36	14	175	-279	-104
2012-2013	0	0	0	135	0	12	6	153	-191	-38
2013-2014	0	-2	-2	119	0	8	11	138	-177	-39
2014-2015	2	-1	1	192	50	16	14	272	-199	73
2015-2016	1	-3	-2	133	23	16	18	190	-267	-77
Average	1	-2	-1	141	15	18	13	186	-223	-37









MBR0065 Page 1 of 1 9/15/2016 10:40:59AM